

Rotorcraft Standards Branch

AIR-680

Monthly Accident Briefing

June 2018

By: AIR-682, Safety Management Section,

Rotorcraft Standards Branch





<u>Cumulative Counts – 80 Accidents, 18 Fatal Accidents, 40 Fatalities</u>

Same time period, previous FY: 75 Accidents, 13 Fatal Accidents, 20 Fatalities

Accidents:

Fatal:

Fatalities:

	Oct	Nov	Dec	Jan	Feb	Mar	Apr	May	Jun	Jul	Aug	Sep	Total
:	8	10	4	14	11	6	7	10	10				80
	3	3	0	4	1	1	2	1	3				18
	4	6	0	11	5	5	5	1	3				40

Data Source: FAA, NTSB Databases. Includes only events classified as accidents and does not include incidents. The accident numbers for each month of the Fiscal Year may vary from the previous monthly briefing based on analysis between FAA and NTSB databases for the specified month. The NTSB database may include accidents that were not reported to this office resulting in slightly different numbers.

Accident Operations Summary (Cumulative)

Acronyms: HAA = Helicopter Air Ambulance, ENG = Electronic News Gathering, GA = General Aviation, GOM = Gulf of Mexico

HAA 91/ 135	GOM 91/ 135	Part 133	Part 135 Other	Air Tour 91/135/136	Part 137	ENG 91/ 135	GA 91	N Reg Outside U.S.
8	1	7	4	2	6		50	2
2		3	1	1			11	
6		5	1	5			23	

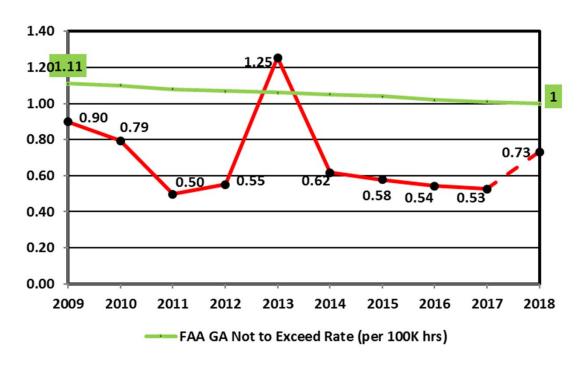
Accidents:

Fatal:

Fatalities:



Estimated U.S. Rotorcraft <u>FATAL</u> Accident Rate (per 100,000 hours) – 10 Year Lookback

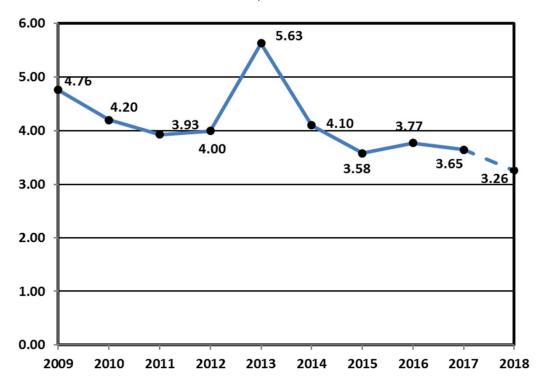


Rate calculation based on the following:

- 1) Accident totals compiled by AIR-682.
- 2) Historic rotorcraft flight hours extracted from General Aviation and Part 135 Activity Survey. The survey categorizes flight hours by calendar year. Assumption was that hours would be comparable if used for fiscal year calculations.
- 3) FY 11 rotorcraft flight hours and the projected hours for FY 17 and FY 18 were based on the FAA's FY2018-2038 forecast (released March 2018).



Estimated U.S. Rotorcraft Accident Rate (per 100,000 hours) – 10 Year Lookback

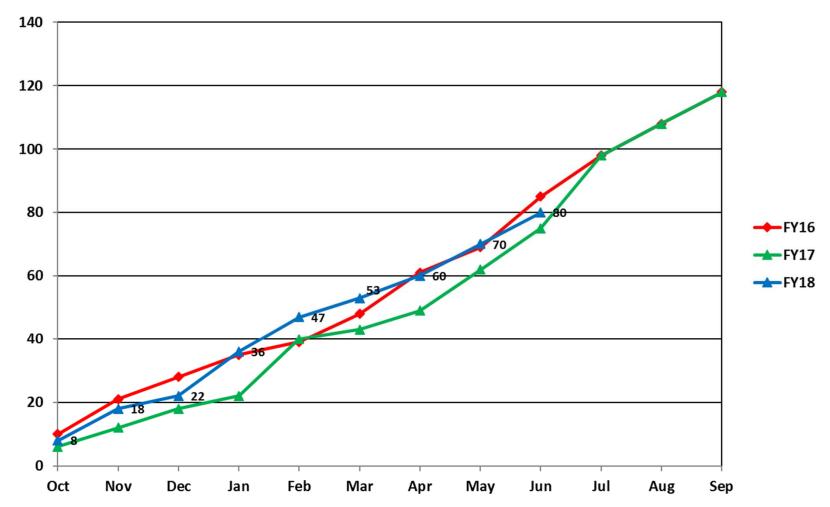


Rate calculation based on the following:

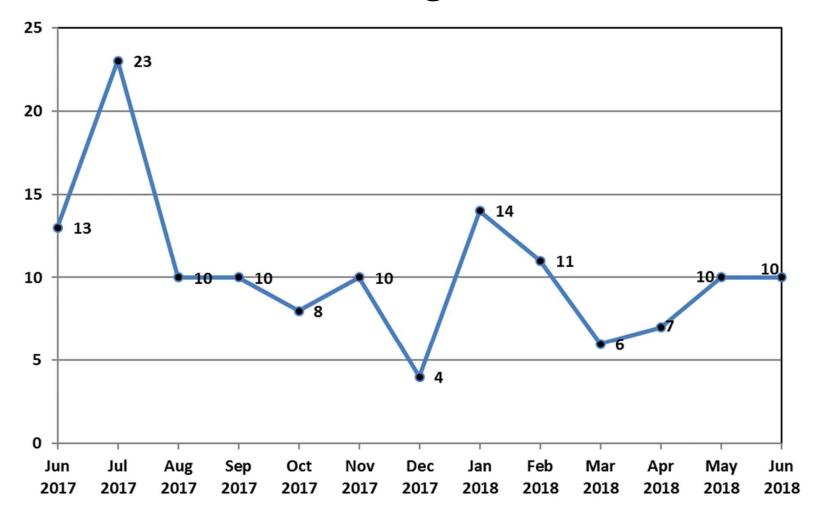
- 1) Accident totals compiled by AIR-682.
- 2) Historic rotorcraft flight hours extracted from General Aviation and Part 135 Activity Survey. The survey categorizes flight hours by calendar year. Assumption was that hours would be comparable if used for fiscal year calculations.
- 3) FY 11 rotorcraft flight hours and the projected hours for FY 17 and FY 18 were based on the FAA's FY2018-2038 forecast (released March 2018).



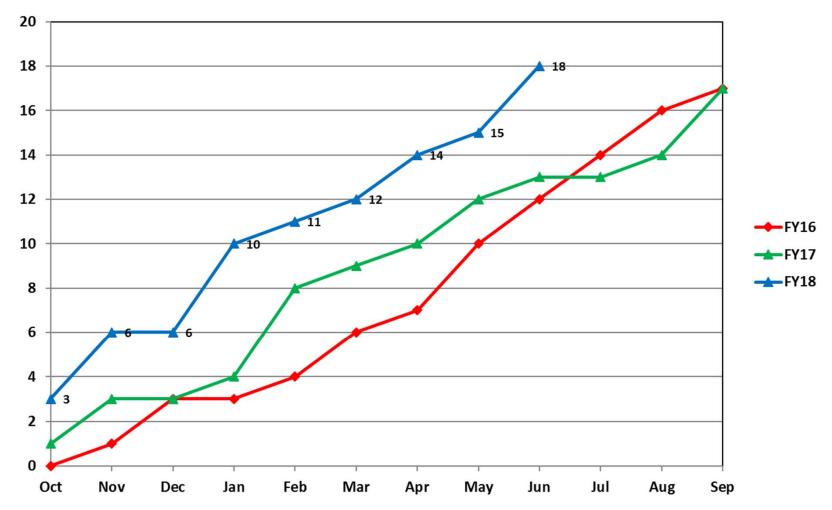
U.S. Registered Rotorcraft Cumulative Accident Count: FY16 - 18



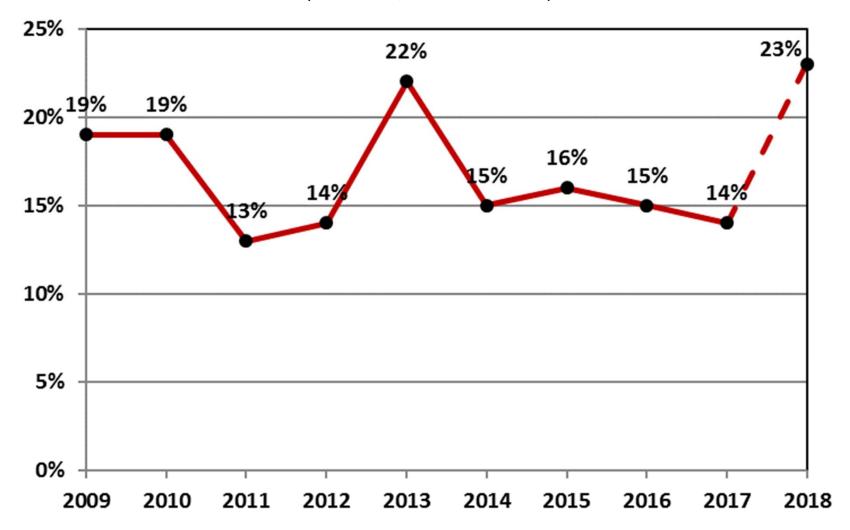
U.S. Registered Rotorcraft13 Month Rolling Accident Count



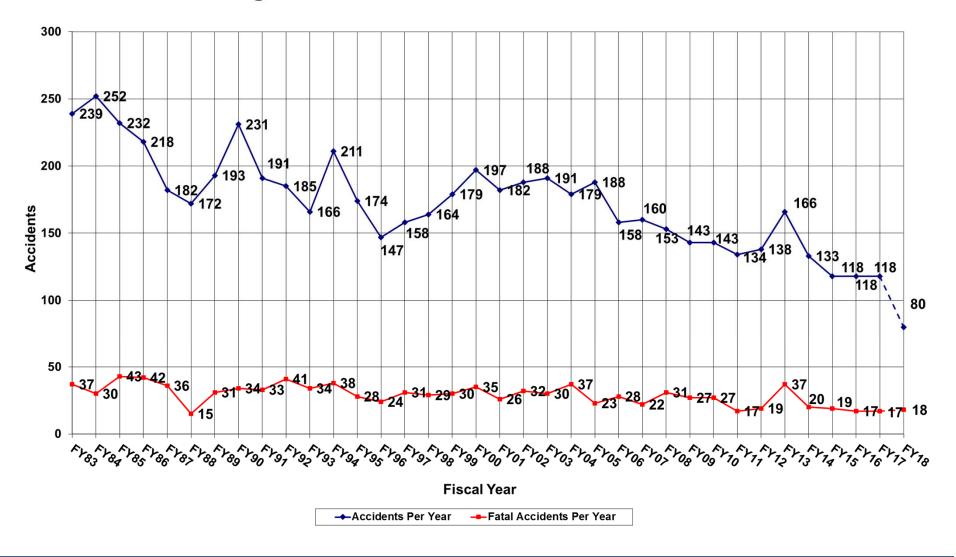
U.S. Registered Rotorcraft Cumulative Fatal Accident Count: FY16 - 18



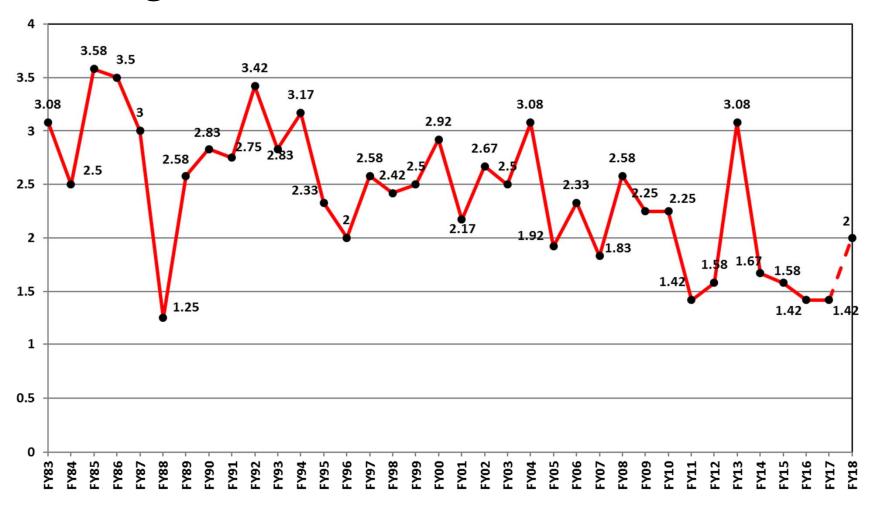
% of U.S. Rotorcraft Accidents with a Fatality (FY18, Oct-Jun)



U.S. Registered Rotorcraft Accidents FY83 - FY18



U.S. Registered Rotorcraft Average Fatal Accidents Per Month, FY83-FY18



- 6-30-18 Bell 206B, N10CV, Rio Grande, Puerto Rico, Part 91, 1 Fatal, 3 Serious
 - Initial report of power loss and forced landing to shoreline

NTSB Number Pending

- 6-29-18 Robinson R-22, N787SH, Sterling City, TX, Part 91, 1 Fatal
 - Initial report that a/c crashed during attempted set down on a trailer

NTSB Number Pending

- 6-9-18 Robinson R-44, N529DW, Oshkosh, WI, Part 135, 1 Fatal
 - Aerial photography flight; pilot dropped off 1 pax and departed for refuel
 - Contacted static line and fiber optic line of five-line array over the Fox River
 - Crashed in the river and sank

NTSB: CEN18FA215

NTSB: CEN18FA182

- 5-20-18 MDHI 369D, N362JS, Luling, LA, Part 133, 1 Fatal, 1 Serious, 1 Minor
 - Utilities Patrol/Contruction; aerial inspection and maintenance to structure
 - Collided with powerline structure and crashed

- 4-26-18 Airbus Helicopters AS350B2, N127LN, Hazelhurst, WI, Part 135, 3 Fatal
 - Night HAA flight returning to base near Woodruff after patient drop off
 - Crashed in wooded area 12 miles South of destination NTSB: CEN18FA149
- 4-8-18 MDHI 600N, N602BP, Smethport, PA, Part 133, 2 Fatal, 1 Serious
 - Utilities Patrol/Construction flight; remove then resecure static line to structure
 - One lineman on skid; one passing tools from inside a/c
 - -A/c struck powerline structure; descended vertically <u>NTSB: ERA18FA122</u>
- 3-11-18 Airbus Helicopters AS350B2, N350LH, New York, NY, Part 91, 5 Fatal, 1 Minor
 - Aerial photography flight; reported loss of engine power
 - Ditched in East River; a/c rolled inverted in water
 NTSB: ERA18MA099
- 2-10-18 Airbus Helicopters EC130B4, N155GC, Grand Canyon, AZ, Part 136, 5 Fatal, 2 Serious
 - Air tour flight; approach to land at Quartermaster LZ
 - Impacted canyon wash; post-crash fire

NTSB: WPR18FA087

- 1-30-18 Robinson R-44, N7530R, Newport Beach, CA, Part 91, 3 Fatal, 1 Serious
 - Departed John Wayne Airport w/intended destination of Catalina Island
 - Crashed 1 mile from airport shortly after departure
 - A/c crashed in a neighborhood, impacting a house NTSB: WPR18FA077
- 1-27-18 MDHI 369D, N369TH, Pomeroy, WA, Public Aircraft, 1 Fatal, 2 Serious
 - Mule deer capture and collar flight
 - Crashed under unknown circumstances in ravine
- NTSB: WPR18FA074

NTSB: CEN18FA078

NTSB: CEN18FA074

- 1-17-18 Modified Bell UH-1H, N658H, Raton, NM, Part 91, 5 Fatal, 1 Serious
 - Restricted category a/c; Personal use night flight w/passengers over private ranch
 - Crashed; post-crash fire
- 1-15-18 MDHI 369HM, N4QX, Perrysburg, OH, Part 91, 2 Fatal
 - Aerial inspection of transmission towers for Toledo Edison power grid
 - Impacted terrain 120 feet west of power lines
 - No evidence of power line or tower impact

- 11-20-17 Robinson R-22, N4179M, Electra, TX, Part 91, 1 Fatal
 - Business flight; low-level cattle herding
 - Observed over power lines; descended in nose low attitude
 - Post-crash fire; damaged powerlines above wreckage
 NTSB: CEN18FA035
- 11-19-17 Bell 407, N620PA, Stuttgart, AR, Part 135, 3 Fatal
 - Night VMC HAA positioning flight for patient pick up
 - Wreckage located on the bank of a reservoir
 - Post-crash fire; bird carcasses located in wreckage
- 11-7-17 MDHI 369D, N138WH, Sulphur, LA, Part 133, 2 Fatal (on long line)
 - Utilities construction; 2 linemen workers on long line installing guard ropes
 - Long line contacted shield wire between transmission towers; line severed
 - -2 linemen fatally injured after fall from ≈100 feet NTSB: CEN18LA026

NTSB: CEN18FA033

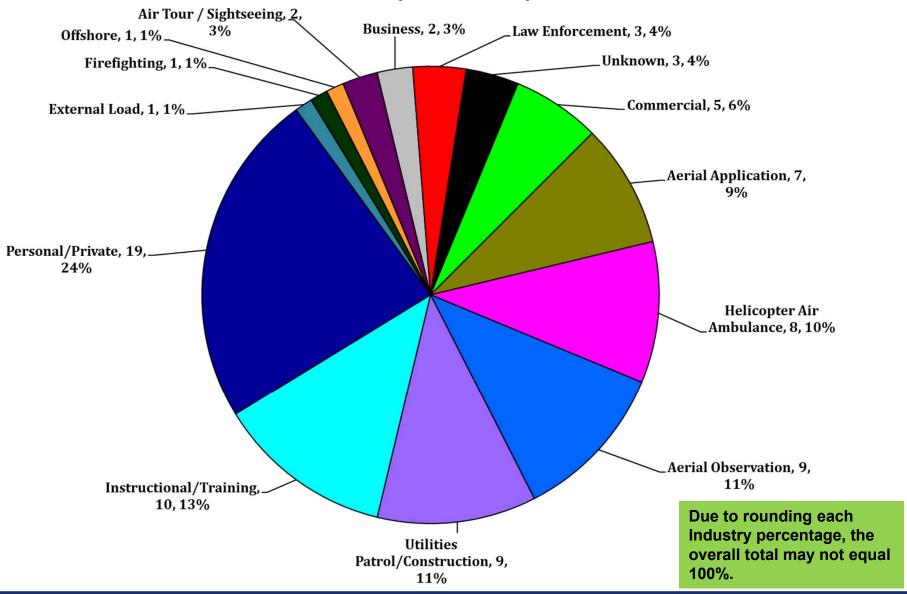
- 10-24-17 Robinson R-22, N8537J, Arlington, WA, Part 91, 1 Fatal, 1 Minor
 - Personal flight; departed residence then proceeded over nearby lake
 - Witness observed a/c flying 5 feet above the lake, then skids contacted water
 - Crashed in the lake and sank in 31 feet of water

NTSB: WPR18FA016

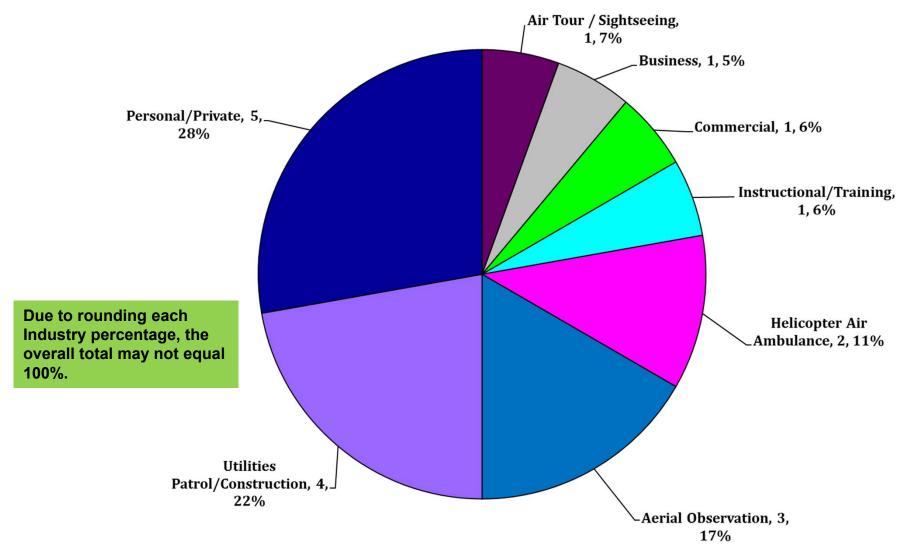
- 10-16-17 Robinson R-44, N820DF, Molokai, HI, Part 91, 2 Fatal
 - Instructional flight; Practice instrument procedures
 - Had completed missed approach and received clearance to PHNL from ATC
 - Impacted water; CFI and pilot missing, presumed fatal NTSB: WPR18LA010
- 10-1-17 Brantly B-2B, N2284U, Midland, MI, Part 91, 1 Fatal, 1 Minor
 - Personal flight; landed in a field to attend a family gathering
 - Crashed after departing field for local flight NTSB: CEN18FA001



FY 18 – Total Accidents by Industry (Oct 2017 - Jun 2018)



FY 18 – Total FATAL Accidents by Industry (Oct 2017 - Jun 2018)



MFR	Model	Model Registered U.S. Total U.S. Fleet Size Fleet Number of FY18 U.S. Registered Accidents		Percentage of Total FY18 U.S. Registered Accidents	
Airbus Helicopters	AS350 (H125)	918	7%	4	5%
	BK117 (H145)	203	2%	2	3%
	EC120 (H120)	95	1%		
	EC130 (H130)	247	2%	2	3%
	EC135 (H135)	311	2%		
	SA330J	21	< 1%	1	1%

Only models that comprise at least 1% of U.S. registered rotorcraft are listed unless an accident has occurred.

MFR	Model	Registered U.S. Fleet Size	Percentage of Total U.S. Fleet	Number of FY18 U.S. Registered Accidents	Percentage of Total FY18 U.S. Registered Accidents
Bell	206Bs	1,027	8%	5	6%
	206Ls	580	5%	1	1%
	212	93	1%		
	407	722	6%	2	3%
	412	93	1%		
	429	85	1%		

Only models that comprise at least 1% of U.S. registered rotorcraft are listed unless an accident has occurred.

MFR	Model	Registered U.S. Fleet Size	Percentage of Total U.S. Fleet	Number of FY18 U.S. Registered Accidents	Percentage of Total FY18 U.S. Registered Accidents
Robinson	R-22	910	7%	12	15%
	R-44	1,605	13%	17	21%
	R-66	249	2%	1	1%

Only models that comprise at least 1% of U.S. registered rotorcraft are listed unless an accident has occurred.

MFR	Model	Registered U.S. Fleet Size	Percentage of Total U.S. Fleet	Number of FY18 U.S. Registered Accidents	Percentage of Total FY18 U.S. Registered Accidents	
Sikorsky	S-76	244	2%	2	3%	
	S-92	85	1%			

Only models that comprise at least 1% of U.S. registered rotorcraft are listed unless an accident has occurred.

MFR	Model	Registered U.S. Fleet Size	Percentage of Total U.S. Fleet	Number of FY18 U.S. Registered Accidents	Percentage of Total FY18 U.S. Registered Accidents
Brantly	B-2	76	1%	1	1%
Enstrom	280	137	1%	1	1%
	480	69	1%		
	F28	164	1%		
Helicopteres Guimbal	Cabri G2	24	< 1%	1	1%
Hiller	UH-12/H-23	311	2%		
Leonardo	A109	174	1%	1	1%
(formerly Agusta Westland)	A119	98	1%		
	AW139	124	1%		
MDHI	369	718	6%	12	15%
	600N	26	< 1%	1	1%
Restricted Category (all TCs)	HH-1/TH-1/UH-1	572	5%	4	5%
	OH-58	442	3%	3	4%
Schweizer Rotorcraft Services Group	269/300/TH-55	557	4%	6	8%
Scott's Bell	47	628	5%	1	1%

Only models that comprise at least 1% of U.S. registered rotorcraft are listed unless an accident has occurred.