

Rotorcraft Standards Branch

**AIR-680** 

Monthly Accident Briefing

**Nov 2018** 

By: AIR-682, Safety Management Section,

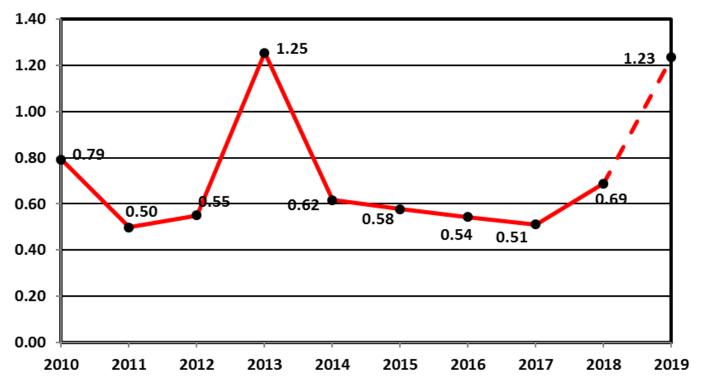
**Rotorcraft Standards Branch** 







## Estimated U.S. Rotorcraft <u>FATAL</u> Accident Rate (per 100,000 hours) – 10 Year Lookback

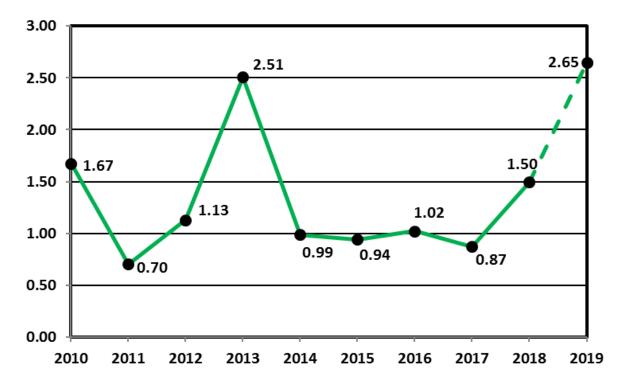


#### Rate calculation based on the following:

- 1) Accident totals compiled by AIR-682.
- 2) Historic rotorcraft flight hours extracted from General Aviation and Part 135 Activity Survey. The survey categorizes flight hours by calendar year. Assumption was that hours would be comparable if used for fiscal year calculations.
- 3) FY 11 rotorcraft flight hours and the projected hours for FY 18-19 were based on the FAA's FY2018-2038 forecast (released March 2018).



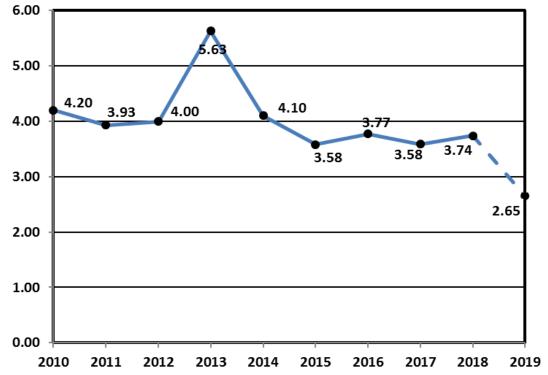
# Estimated U.S. Rotorcraft Fatality Rate (per 100,000 hours) – 10 Year Lookback



#### Rate calculation based on the following:

- 1) Accident totals compiled by AIR-682.
- 2) Historic rotorcraft flight hours extracted from General Aviation and Part 135 Activity Survey. The survey categorizes flight hours by calendar year. Assumption was that hours would be comparable if used for fiscal year calculations.
- 3) FY 11 rotorcraft flight hours and the projected hours for FY 18-19 were based on the FAA's FY2018-2038 forecast (released March 2018).

# Estimated U.S. Rotorcraft Accident Rate (per 100,000 hours) – 10 Year Lookback



#### Rate calculation based on the following:

- 1) Accident totals compiled by AIR-682.
- 2) Historic rotorcraft flight hours extracted from General Aviation and Part 135 Activity Survey. The survey categorizes flight hours by calendar year. Assumption was that hours would be comparable if used for fiscal year calculations.
- 3) FY 11 rotorcraft flight hours and the projected hours for FY 18-19 were based on the FAA's FY2018-2038 forecast (released March 2018).

### FY 19 – U.S. Registered Rotorcraft Event Counts

**Accidents:** 

**Fatal Acc:** 

**Fatalities:** 

	Oct	Nov	Dec	Jan	Feb	Mar	Apr	May	Jun	Jul	Aug	Sep	YTD
:[	7	8											15
	3	4											7
	4	11											15

Same time period, previous FY: 18 Accidents, 6 Fatal Accidents, 10 Fatalities

Data Source: FAA, NTSB Databases. Includes only events classified as accidents and does not include incidents. The accident numbers for each month of the Fiscal Year may vary from the previous monthly briefing based on analysis between FAA and NTSB databases for the specified month. The NTSB database may include accidents that were not reported to this office resulting in slightly different numbers.

### Estimated Rates by Month (per 100,000 flight hours)

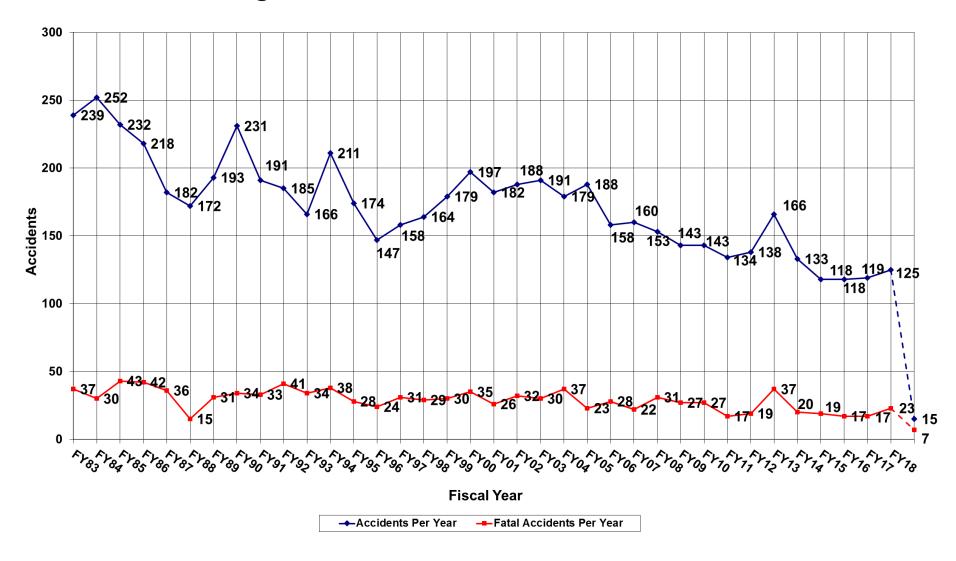
**Accidents:** 

**Fatal Acc:** 

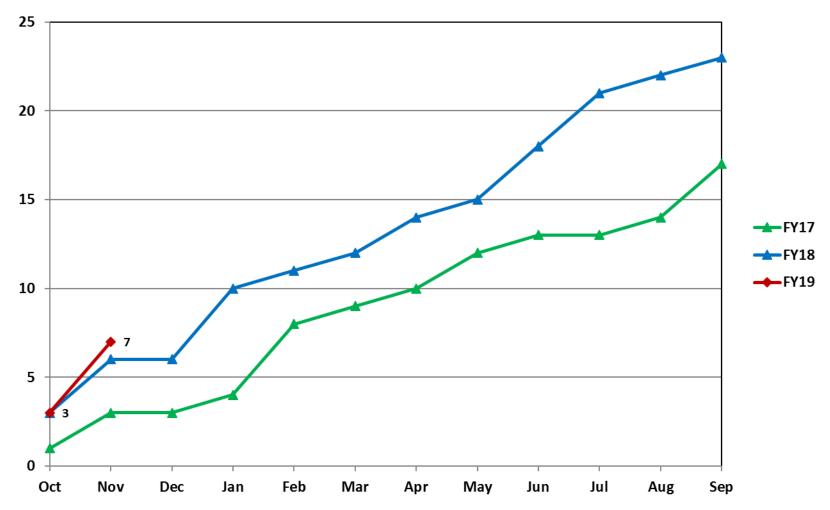
**Fatalities:** 

	Oct	Nov	Dec	Jan	Feb	Mar	Apr	May	Jun	Jul	Aug	Sep	YTD
:	2.29	3.06											2.65
	0.98	1.53											1.23
	1.31	4.21											2.65

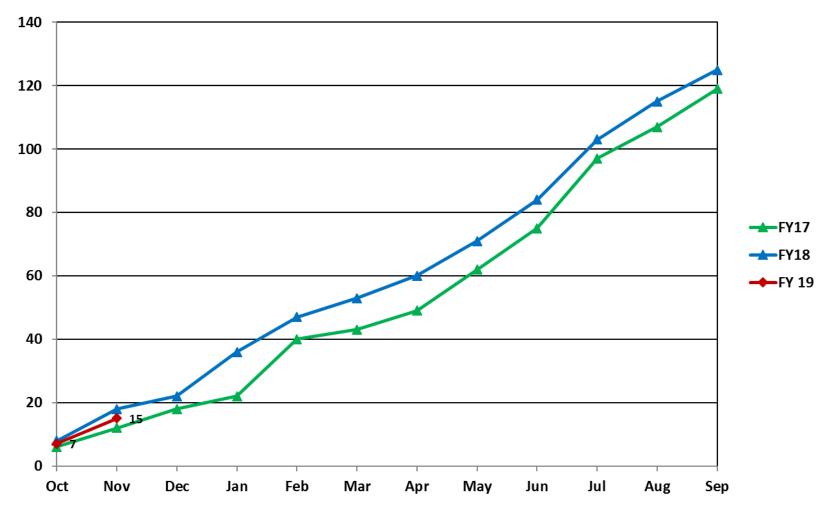
#### U.S. Registered Rotorcraft Accidents FY83 - FY19



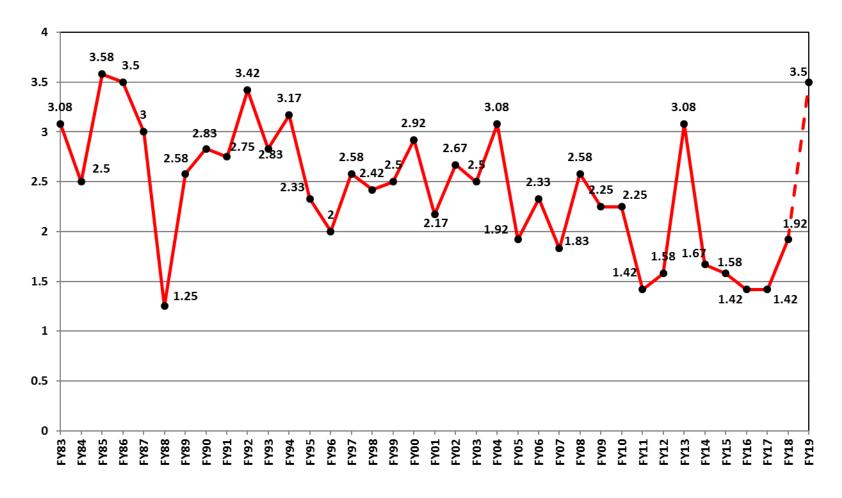
### U.S. Registered Rotorcraft Cumulative Fatal Accident Count: FY17 - 19



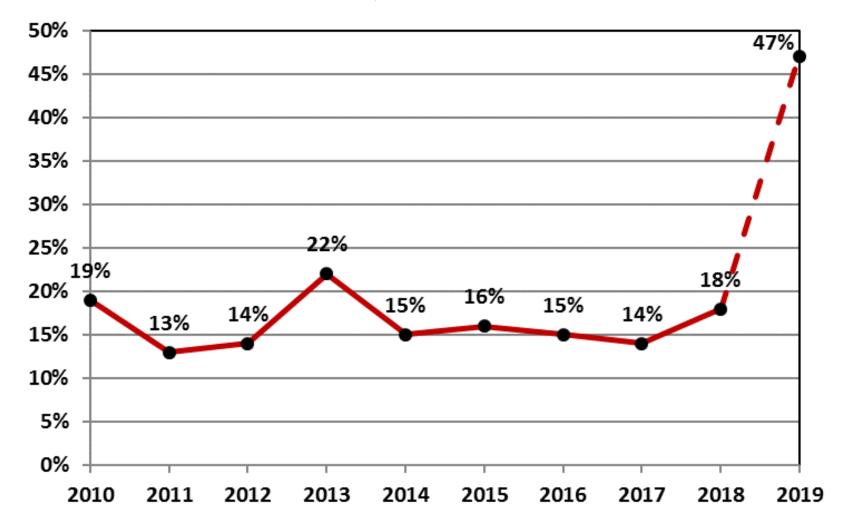
### U.S. Registered Rotorcraft Cumulative Accident Count: FY17 - 19



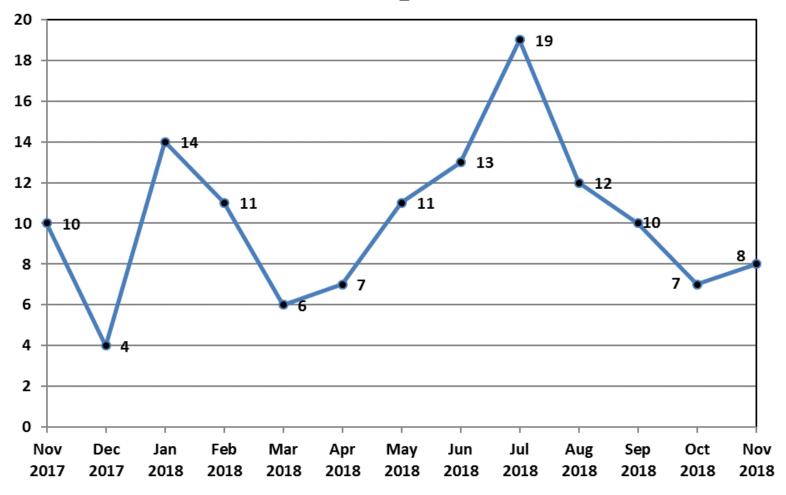
## U.S. Registered Rotorcraft Average Fatal Accidents Per Month, FY83-FY19



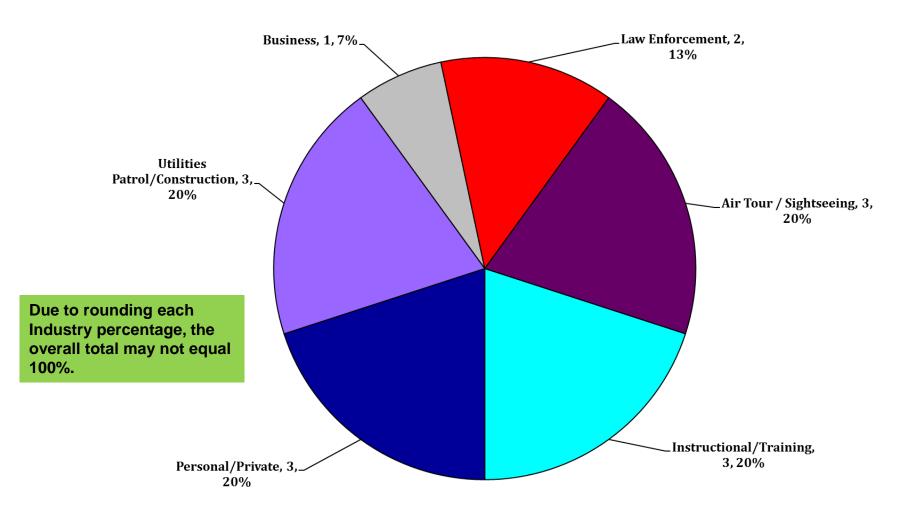
# % of U.S. Rotorcraft Accidents with a Fatality (FY19, Oct-Nov)



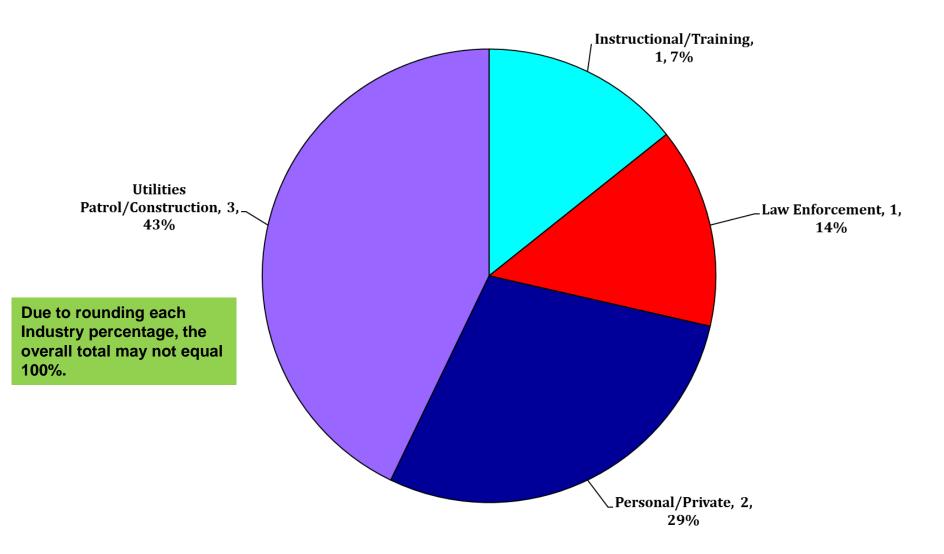
## U.S. Registered Rotorcraft 13 Month Rolling Accident Count



### FY 19 – Total Accidents by Industry (Oct-Nov 2018)



### FY 19 – Total <u>FATAL</u> Accidents by Industry (Oct-Nov 2018)



### FY 19 – U.S. Registered Fatal Rotorcraft Accidents

- 11-16-18 Bell OH-58C, N510CP, Clanton, AL, Part 91, 2 Fatal
  - Law enforcement, positioning flight from Columbus, GA to Auburn, AL
  - Struck powerlines and impacted the Coosa River
     NTSB: ERA19FA047
- 11-4-18 Bell 206B, N417WT, Uvalde, TX, Part 91, 3 Fatal
  - Personal use; night flight departed private ranch en route to San Antonio
  - Collided with 1,450 foot hill about 5 miles from ranch
     NTSB: CEN19FA024

### FY 19 – U.S. Registered Fatal Rotorcraft Accidents

- 11-2-18 MDHI 369D, N5187S, McDougal, AR, Part 133, 1 Fatal, 2 Minor
  - Utilities Patrol/Construction; utility line work w/2 linemen attached
  - Impacted a utility pole and crashed

NTSB: CEN19FA020

- 10-30-18 Airbus Helicopter AS355F2, N372CA, Beekmantown, NY, Part 133, 2 Fatal, 2 Serious
  - Utilities Patrol/Construction; stringing fiber optic line along existing power lines
  - Contacted lines, became entangled, fire ensued

NTSB: ERA19FA035

- 10-29-18 Airbus Helicopter AS350B3, N910S, Odanah, WI, Part 91, 1 Fatal
  - Utilities Patrol/Construction; oil and gas aerial pipeline patrol
  - Crashed under unknown circumstances, post-crash fire NTSB: CEN19FA018
- 10-17-18 Robinson R22, N923SH, Fulton, MO, Part 91, 1 Fatal
  - Instructional/Training; Solo cross country flight to Columbia, MO
  - Crashed while enroute NTSB: CEN19FA009

### FY 19 – U.S. Registered Fatal Rotorcraft Accidents Occurring <u>Outside</u> the U.S.

11-22-18 – Airbus Helicopter EC120B, N124ML, La Romana, Dominican Republic, 5 Fatal

- Crashed under unknown circumstances

NTSB: ERA19WA054

MFR	Model	Registered U.S. Fleet Size	Percentage of Total U.S. Fleet	Number of FY19 U.S. Registered Accidents	Percentage of Total FY19 U.S. Registered Accidents
Airbus Helicopters	AS350 (H125)	918	7%	1	7%
	AS355	47	< 1%	1	7%
	BK117 (H145)	203	2%		
	EC120 (H120)	95	1%	1	7%
	EC130 (H130)	247	2%		
	EC135 (H135)	311	2%		

Only models that comprise at least 1% of U.S. registered rotorcraft are listed unless an accident has occurred.

MFR	Model	Registered U.S. Fleet Size	Percentage of Total U.S. Fleet	Number of FY19 U.S. Registered Accidents	Percentage of Total FY19 U.S. Registered Accidents
Bell	206Bs	1,027	8%	1	7%
	206Ls	580	5%		
	212	93	1%		
	407	722	6%		
	412	93	1%		
	429	85	1%		

Only models that comprise at least 1% of U.S. registered rotorcraft are listed unless an accident has occurred.

MFR	Model	Registered U.S. Fleet Size	Percentage of Total U.S. Fleet	Number of FY19 U.S. Registered Accidents	Percentage of Total FY19 U.S. Registered Accidents
Robinson	R-22	910	7%	1	7%
	R-44	1,605	13%	4	27%
	R-66	249	2%		

Only models that comprise at least 1% of U.S. registered rotorcraft are listed unless an accident has occurred.

MFR	Model	Registered U.S. Fleet Size	Percentage of Total U.S. Fleet	Number of FY19 U.S. Registered Accidents	Percentage of Total FY19 U.S. Registered Accidents
Sikorsky	S-76	244	2%		
	S-92	85	1%		

Only models that comprise at least 1% of U.S. registered rotorcraft are listed unless an accident has occurred.

MFR Brantly	Model	Registered U.S. Fleet Size	Percentage of Total U.S. Fleet 1%	Number of FY19 U.S. Registered Accidents	Percentage of Total FY19 U.S. Registered Accidents
Enstrom	280	137	1%		
Enstrom	480	69	1%		
	F28	164	1%	1	7%
Helicopteres Guimbal	Cabri G2	26	< 1%	1	
Hiller	UH-12/H-23	311	2%		
Leonardo	A109	174	1%		
(formerly Agusta Westland)	A119	98	1%		
	AW139	124	1%		
MDHI	369	718	6%	1	7%
Restricted Category (all TCs)	HH-1/TH-1/UH-1	572	5%		
	OH-58	442	3%	2	13%
Schweizer Rotorcraft Services Group	269/300/TH-55	557	4%		
Scott's Bell	47	628	5%	1	7%

Only models that comprise at least 1% of U.S. registered rotorcraft are listed unless an accident has occurred.

# U.S. Helicopter Safety Team (USHST) Fatal Accident Rate (Jan-Nov)

