

Rotorcraft Standards Branch

AIR-680

Monthly Accident Briefing

Sep 2019

By: AIR-682, Safety Management Section,

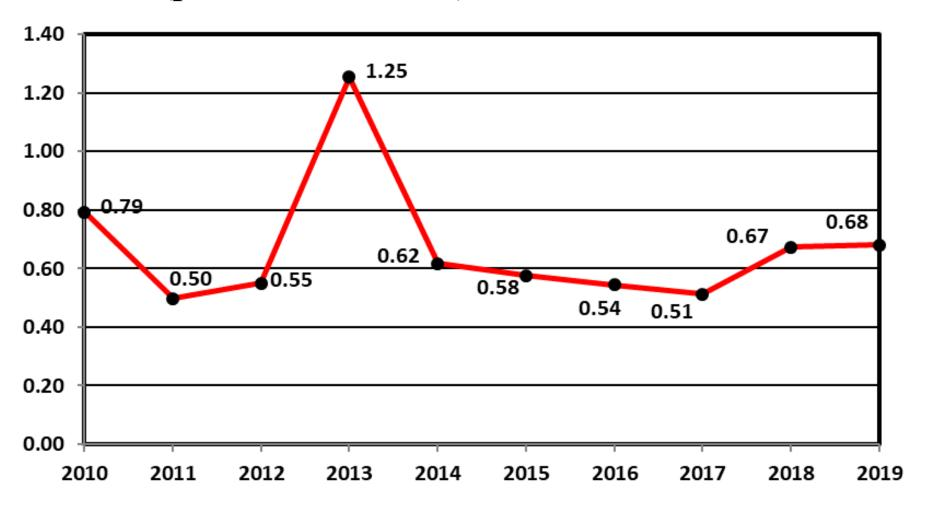
Rotorcraft Standards Branch



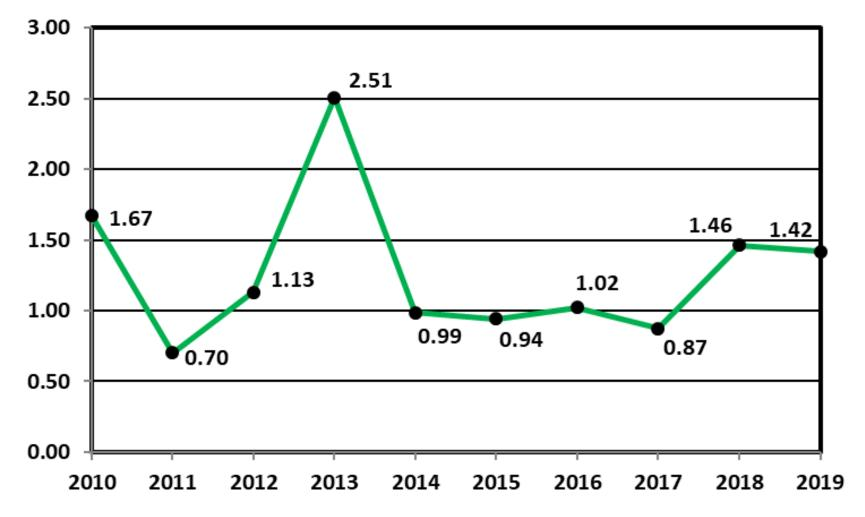




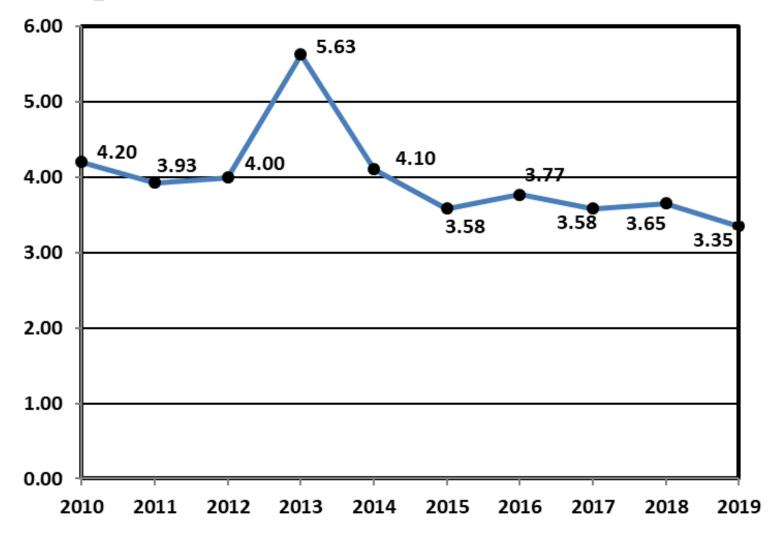
Estimated U.S. Rotorcraft <u>FATAL</u> Accident Rate (per 100,000 hours) – 10 Year Lookback



Estimated U.S. Rotorcraft Fatality Rate (per 100,000 hours) – 10 Year Lookback



Estimated U.S. Rotorcraft Accident Rate (per 100,000 hours) – 10 Year Lookback



FY 19 – U.S. Registered Rotorcraft Event Counts

Accidents:

Fatal Acc:

Fatalities:

	Oct	Nov	Dec	Jan	Feb	Mar	Apr	May	Jun	Jul	Aug	Sep	YTD
:[8	8	3	10	3	11	15	13	17	13	10	7	118
	3	4	0	2	0	4	2	3	4	2	0	0	24
	4	11	0	4	0	5	4	7	7	8	0	0	50

Same time period, previous FY: 125 Accidents, 23 Fatal Accidents, 50 Fatalities

Data Source: FAA, NTSB Databases. Includes only events classified as accidents and does not include incidents. The accident numbers for each month of the Fiscal Year may vary from the previous monthly briefing based on analysis between FAA and NTSB databases for the specified month. The NTSB database may include accidents that were not reported to this office resulting in slightly different numbers.

Estimated Rates by Month (per 100,000 flight hours)

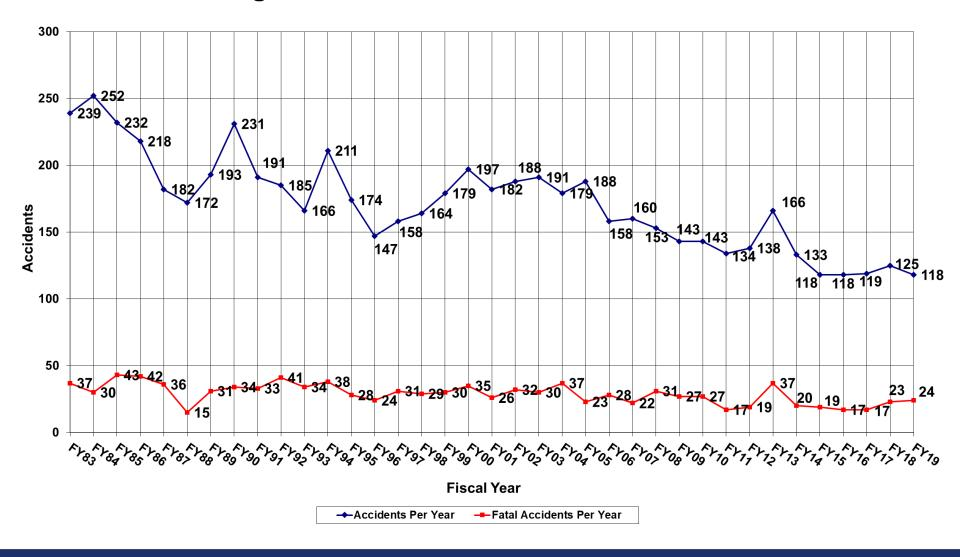
Accidents:

Fatal Acc:

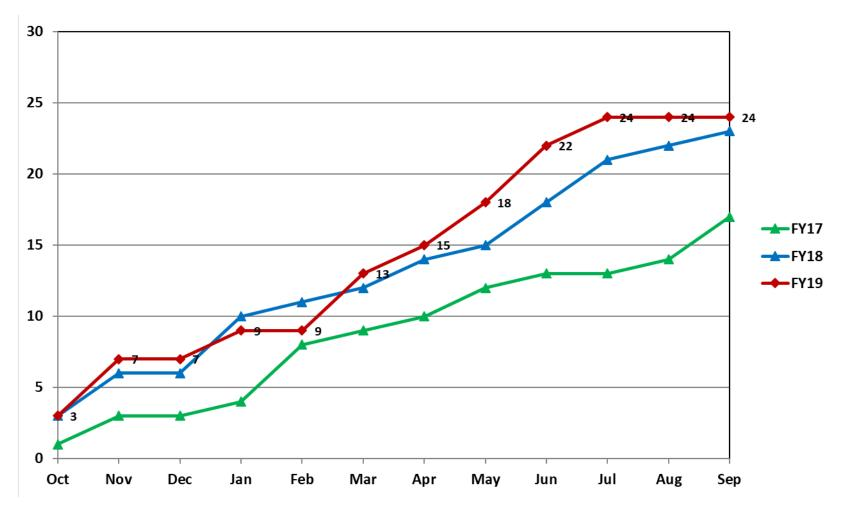
Fatalities:

	Oct	Nov	Dec	Jan	Feb	Mar	Apr	May	Jun	Jul	Aug	Sep	YTD
:	2.57	3.00	1.29	4.22	1.11	3.53	4.74	4.18	5.17	3.94	3.31	2.31	3.35
	0.96	1.5	0	0.84	0	1.28	0.63	0.96	1.22	0.61	0	0	0.68
Ī	1.28	4.13	0	1.69	0	1.6	1.27	2.25	2.13	2.42	0	0	1.42

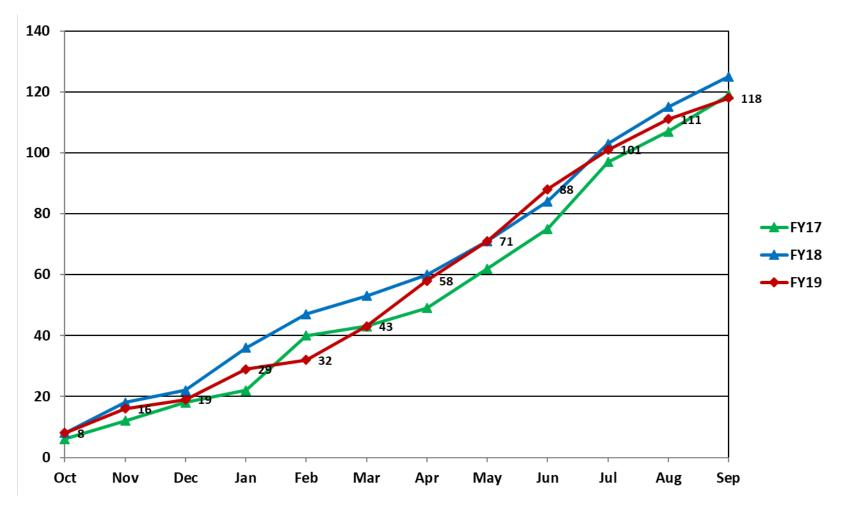
U.S. Registered Rotorcraft Accidents FY83 - FY19



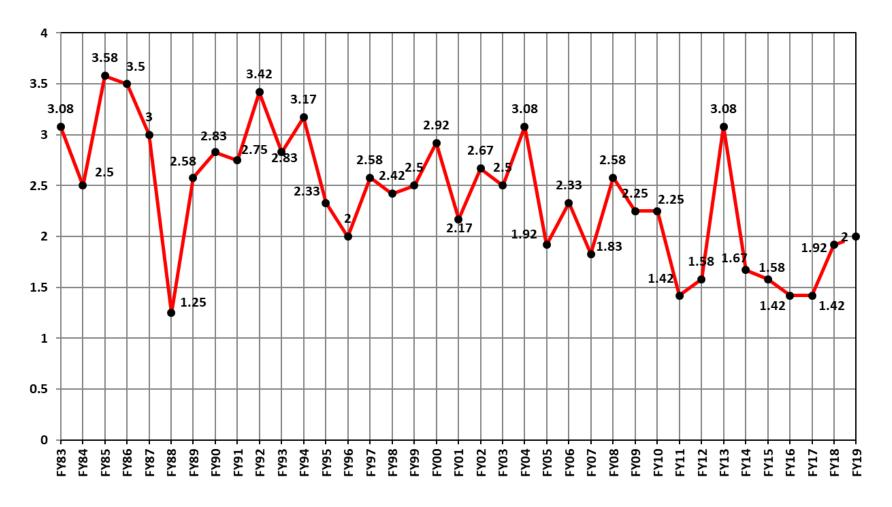
U.S. Registered Rotorcraft Cumulative Fatal Accident Count: FY17 - 19



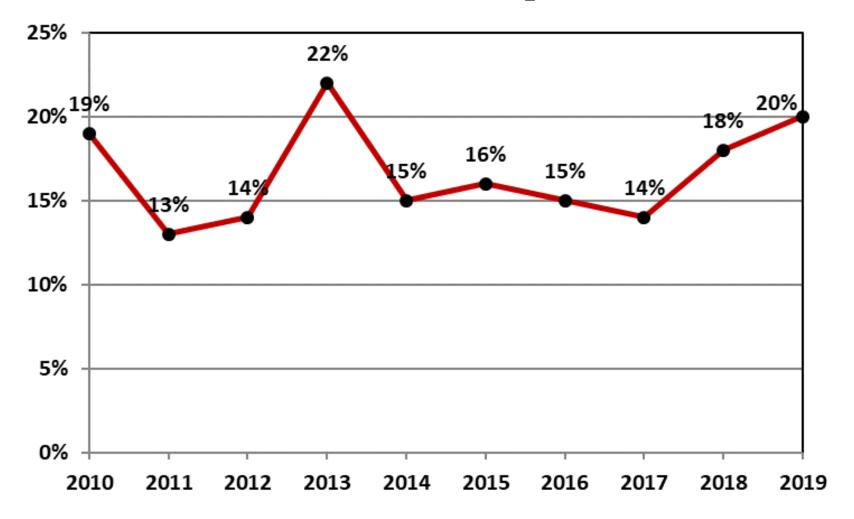
U.S. Registered Rotorcraft Cumulative Accident Count: FY17 - 19



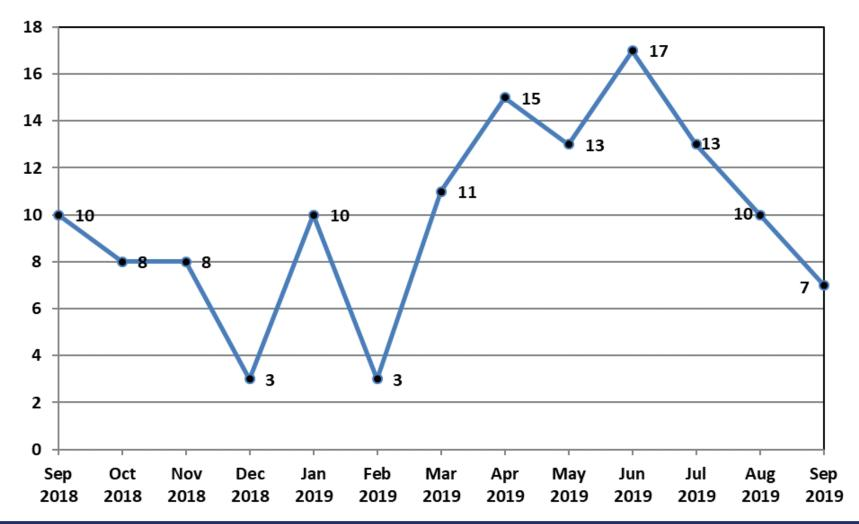
U.S. Registered Rotorcraft Average Fatal Accidents Per Month, FY83-FY19



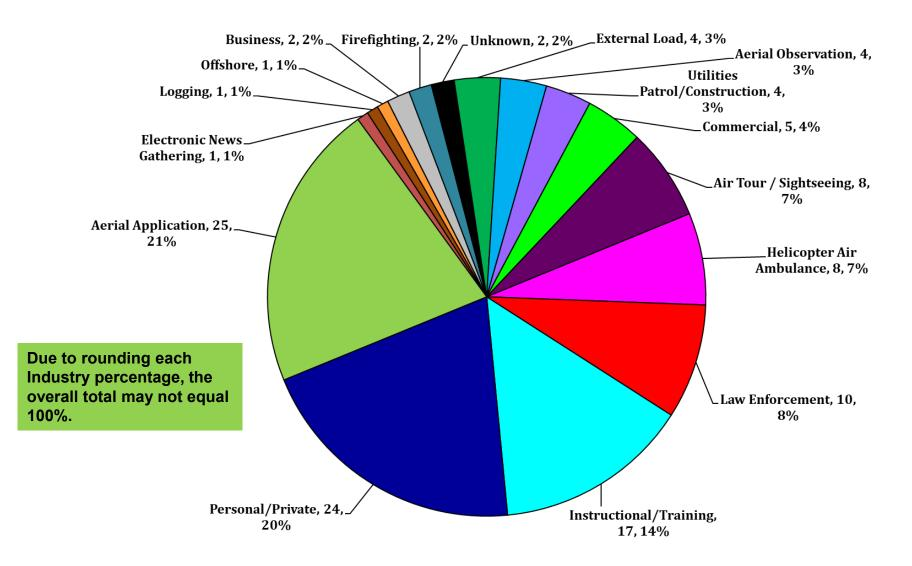
% of U.S. Rotorcraft Accidents with a Fatality (FY19, Oct 2018 - Sep 2019)



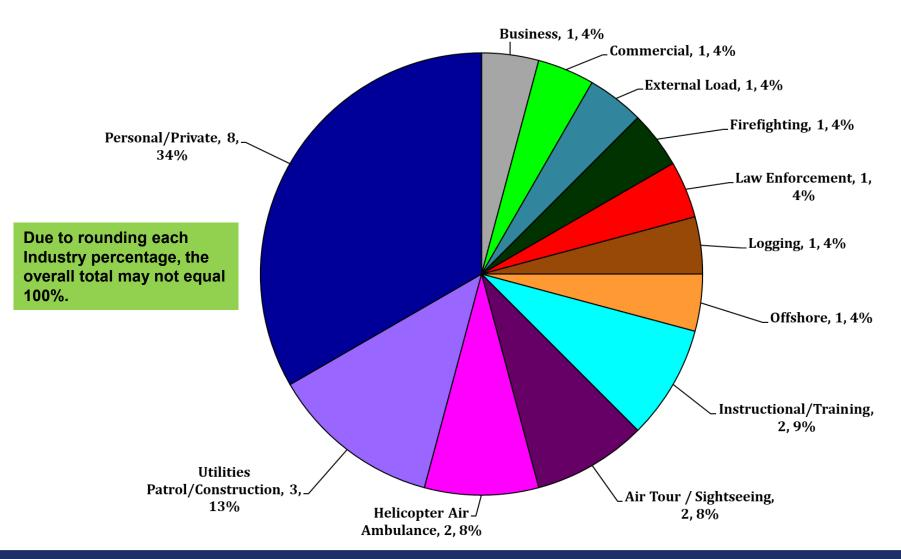
U.S. Registered Rotorcraft 13 Month Rolling Accident Count



FY 19 – Total Accidents by Industry (Oct 2018 – Sep 2019)



FY 19 – Total <u>FATAL</u> Accidents by Industry (Oct 2018 - Sep 2019)



- 7-15-19 Robinson R44, N144TG, Hayward, CA, Part 91, 1 fatal, 1 serious
 - Instructional flight; hovering near an airport taxiway
 - Rolled over following rapid turn, high angle left bank
 NTSB: WPR19FA188

- 6-28-19 Leonardo A109S, N11NM, Brainerd, MN, Part 135, 2 fatal, 1 serious
 - Night IFR HAA flight; returning to Brainerd after patient delivery to Robbinsdale
 - Crashed during approach from ILS Runway 23

NTSB: CEN19FA185

- 6-17-19 Robinson R44, N7187D, Avalon, CA, Part 91, 1 fatal
 - Personal use VFR flight; maneuvering near Catalina Island
 - IMC prevailed in the area at the time of crash

NTSB: WPR19FA175

- 6-10-19 Leonardo A109E, N200BK, New York City, NY, Part 91, 1 fatal
 - Business VFR flight from East 34th Street Heliport to Linden, NJ
 - IMC prevailed; a/c crashed into the roof of a building NTSB: ERA19FA191
- 6-2-19 Robinson R44, N41351, Cass, AR, Part 91, 3 fatal, 1 serious
 - Local sightseeing flight at a music festival
 - Crashed in heavily wooded terrain

NTSB: CEN19FA160

- 5-17-19 Robinson R44, N744TW, Alpine, UT, Part 91, 2 fatal
 - Personal use cross country flight
 - IMC prevailed; a/c crashed in mountainous terrain
 NTSB: WPR19FA148
- 5-4-19 Guimbal Cabri G2, N572MD, Kent Island, MD, Part 91, 2 fatal
 - Personal use; flying around the southern point of Kent Island
 - IMC prevailed; a/c impacted in Chesapeake Bay
 NTSB: ERA19FA163
- 4-29-19 Robinson R44, N808NV, Kailua, HI, Part 135, 3 fatal
 - Air Tour flight; crashed in residential area <u>NTSB: WPR19FA123</u>
- 4-4-19 Robinson R44, N4046J, Tampa, FL, Part 91, 1 grd fatal, 1 grd serious, no injuries to 2 occupants on a/c
 - Personal use; positioning to Sarasota when power loss occurred
 - Autorotated to a roadway, main rotor blades hit pole, fractured, flew into a truck
 - One truck occupant fatally injured by fractured blade
 NTSB: ERA19FA142

- 3-27-19 Airbus Helicopters AS350B3, N818MC, Montgomery, TX Part 91, 1 fatal, 1 serious, 1 minor
 - Supporting controlled burn; Finished drop of ignitable plastic spheres
 - Preparing to depart for airport; crashed in wooded area NTSB: CEN19FA109
- 3-10-19 Bell 407, N577AL, Galliano, LA Part 135, 2 fatal
 - On demand passenger flight from Galliano, LA to Gulf of Mexico
 - Impacted a marsh after descending from cruise flight
 NTSB: CEN19FA095
- 3-8-19 Richards Heavylift Helo UH-1B, N64RA, Forks, WA, Part 133, 1 Fatal
 - External load, long line logging operation
 - Crashed at logging site under unknown circumstances NTSB: WPR19FA091
- 3-5-19 MDHI 369D, N89ZC, Talking Rock, GA, Part 133, 1 Fatal
 - External load; 10 bladed aerial saw attached to trim trees near power lines
 - Crashed after performing a tree trimming pass NTSB: ERA19FA118

- 1-29-19 Bell 407, N191SF, Zaleski, OH, Part 135, 3 Fatal
 - Helicopter Air Ambulance; enroute Pomeroy, OH for patient pick up
 - Crashed in heavily wooded area <u>NTSB: CEN19FA072</u>
- 1-24-19 Bell 206L3, N8227J, Ashland, OR, Part 91, 1 Fatal
 - Training flight to build flight time
 - Collided with trees while maneuvering at low altitude NTSB: WPR19LA071
- 11-16-18 Bell OH-58C, N510CP, Clanton, AL, Part 91, 2 Fatal
 - Law enforcement, positioning flight from Columbus, GA to Auburn, AL
 - Struck powerlines and impacted the Coosa River
 NTSB: ERA19FA047
- 11-4-18 Bell 206B, N417WT, Uvalde, TX, Part 91, 3 Fatal
 - Personal use; night flight departed private ranch en route to San Antonio
 - Collided with 1,450 foot hill about 5 miles from ranch NTSB: CEN19FA024

- 11-2-18 MDHI 369D, N5187S, McDougal, AR, Part 133, 1 Fatal, 2 Minor
 - Utilities Patrol/Construction; utility line work w/2 linemen attached
 - Impacted a utility pole and crashed

NTSB: CEN19FA020

- 10-30-18 Airbus Helicopter AS355F2, N372CA, Beekmantown, NY, Part 133, 2 Fatal, 2 Serious
 - Utilities Patrol/Construction; stringing fiber optic line along existing power lines
 - Contacted lines, became entangled, fire ensued

NTSB: ERA19FA035

- 10-29-18 Airbus Helicopter AS350B3, N910S, Odanah, WI, Part 91, 1 Fatal
 - Utilities Patrol/Construction; oil and gas aerial pipeline patrol
 - Crashed under unknown circumstances, post-crash fire NTSB: CEN19FA018
- 10-17-18 Robinson R22, N923SH, Fulton, MO, Part 91, 1 Fatal
 - Instructional/Training; Solo cross country flight to Columbia, MO
 - Crashed while enroute <u>NTSB: CEN19FA009</u>

FY 19 – U.S. Registered Fatal Rotorcraft Accidents Occurring <u>Outside</u> the U.S.

- 7-4-19 Leonardo AW139, N32CC, Big Grand Cay, Bahamas, Part 91, 7 fatal
 - Night IFR personal use flight; returning to Florida from Bahamas
 - Impacted the water 1.2 miles NE of departure point NTSB: ERA19FA210
- 5-21-19 Bell 206B, N9956K, Puerto Plata, Dominican Republic, 3 Fatal
 - Crashed under unknown circumstances NTSB: ERA19WA176
- 11-22-18 Airbus Helicopter EC120B, N124ML, La Romana, Dominican Republic, 5 Fatal
 - Crashed under unknown circumstances



MFR	Model	Registered U.S. Fleet Size	Percentage of Total U.S. Fleet	Number of FY19 U.S. Registered Accidents	Percentage of Total FY19 U.S. Registered Accidents
Airbus Helicopters	AS350 (H125)	891	7%	7	6%
	AS355	45	< 1%	1	1%
	BK117 (H145)	219	2%	1	1%
	EC120 (H120)	95	1%	1	1%
	EC130 (H130)	260	2%		
	EC135 (H135)	325	3%	1	1%

Only models that comprise at least 1% of U.S. registered rotorcraft are listed unless an accident has occurred.

^{*}Fleet size based on analysis of rotorcraft on FAA registry as of May 2019

MFR	Model	Registered U.S. Fleet Size	Percentage of Total U.S. Fleet	Number of FY19 U.S. Registered Accidents	Percentage of Total FY19 U.S. Registered Accidents		
Bell	206Bs	956	8%	12	10%		
	206Ls	573	5%	4	3%		
	212	87	1%				
	222	23	< 1%	1	1%		
	407	754	6%	3	3%		
	412	94	1%				
	429	95	1%				
	430	31	< 1%	1	1%		

Only models that comprise at least 1% of U.S. registered rotorcraft are listed unless an accident has occurred.

MFR	Model	IIS Total IIS		Number of FY19 U.S. Registered Accidents	Percentage of Total FY19 U.S. Registered Accidents	
Robinson	R-22	869	7%	11	9%	
	R-44	1,634	13%	29	25%	
	R-66	272	2%	2	2%	

Only models that comprise at least 1% of U.S. registered rotorcraft are listed unless an accident has occurred.

MFR	Model	Registered U.S. Fleet Size	Percentage of Total U.S. Fleet	Number of FY19 U.S. Registered Accidents	Percentage of Total FY19 U.S. Registered Accidents	
Sikorsky	S-76	233	2%	1	1%	
	S-92	81	1%			

Only models that comprise at least 1% of U.S. registered rotorcraft are listed unless an accident has occurred.

MFR	Model	Registered U.S. Fleet Size	Percentage of Total U.S. Fleet	Number of FY19 U.S. Registered Accidents	Percentage of Total FY19 U.S. Registered Accidents
Brantly	B-2	63	1%		
California Helicopter Airways Inc	S-58	37	< 1%	1	1%
Enstrom	280	124	1%		
	480	63	1%		
	F28	159	1%	2	2%
Erickson	S-64E	26	< 1%	1	1%
Helicopteres Guimbal	Cabri G2	31	< 1%	4	3%
Hiller	UH-12/H-23	291	2%		
Leonardo	A109	167	1%	2	2%
(formerly Agusta Westland)	A119	93	1%		
	AW139	122	1%	1	1%
MDHI	369	726	6%	9	8%
Restricted Category (all TCs)	HH-1/TH-1/UH-1	546	4%	3	3%
	H-19	61	< 1%	1	1%
	OH-58	414	3%	5	4%
Schweizer Rotorcraft Services Group	269/300/TH-55	419	3%	6	5%
Scott's Bell	47	597	5%	8	7%

Only models that comprise at least 1% of U.S. registered rotorcraft are listed unless an accident has occurred.

U.S. Helicopter Safety Team (USHST) Fatal Accident Rate (Jan - Sep 2019)

